

Find and circle the words. Then write.





Lesson 1





1 These are potatoes


р	0	t	а	t	0	е	S
е	h	0	S	0	С	0	е
р	n	m	i	W	S	n	р
b	е	а	n	S	S	i	С
u	r	t	k	р	0	0	а
m	е	0	t	Ι	r	n	r
t	S	е	е	d	q	S	r
t	е	S	а	I	а	У	0
f	е	b	i	r	С	V	t
b	р	е	р	р	е	r	S

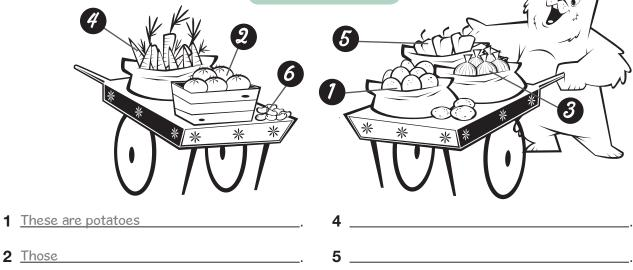






6

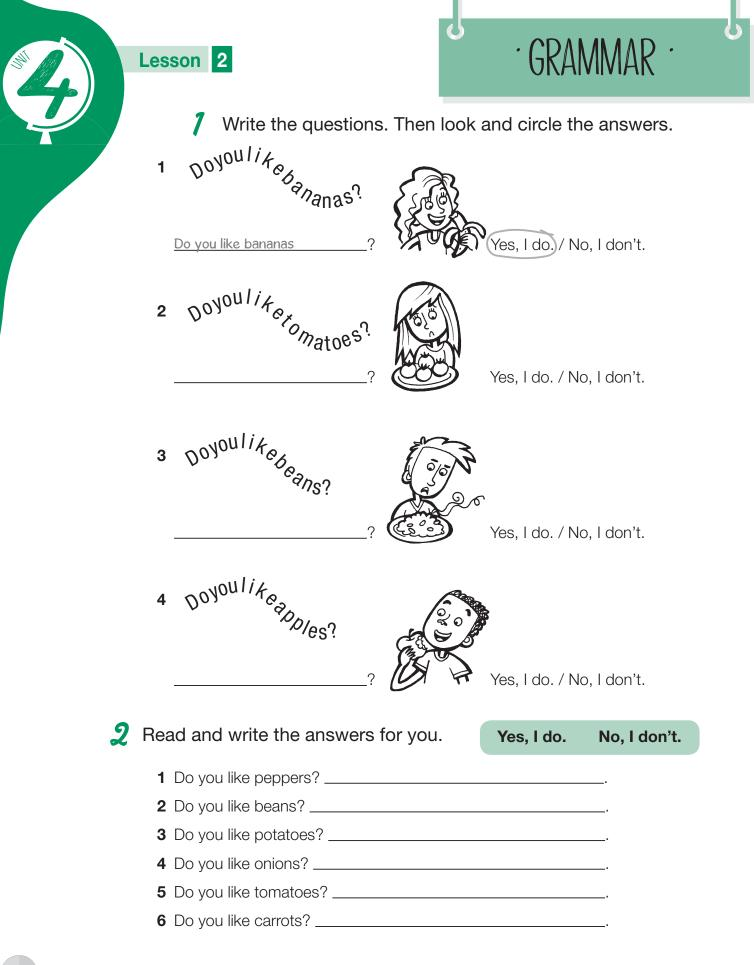








6



Lesson 3

· SPELLING



Read. Then underline <u>une</u> and <u>oon</u>.









2 Write *une* or *oon*.




1 Good aftern____, Miss M_____.

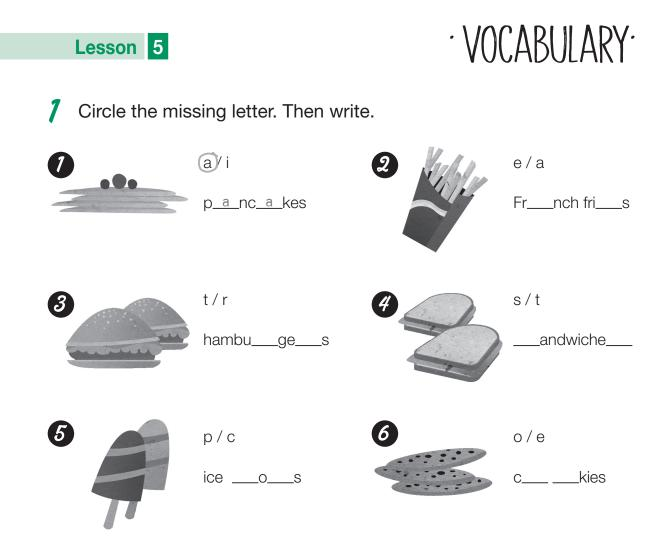


2 They're sp____s.




3 Do you like my t____, Miss M____?

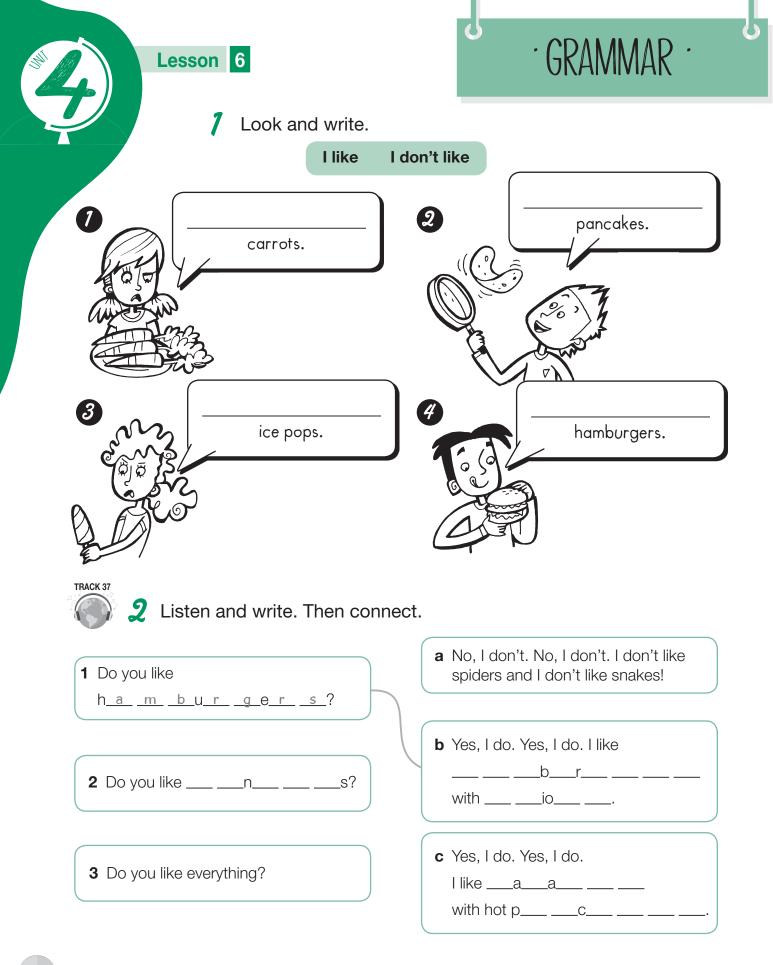




2 Look at Activity 1. Write the snacks in the order that you like them.









LET'S VISIT TURKEY



Match the questions and answers.

1 What's Turkish delight?

7

- 2 Is Ahmet's dad a teacher?
- **3** Does he have pancakes on his stand?
- 4 Does he have peppers?

- **a** No, he isn't.
- **b** No, he doesn't.
- c Yes, he does.
- d It's a candy.



2 Now check your answers on page 50 of your Student's Book.

3 Draw vegetables from your country. Then write.

4

